



## **Product Guide**



## YOUR PROBLEM, **OUR INSPIRATION**

Where others see problems, we see only potential: the potential to find the solution. In every customer challenge are the seeds of a great idea and a solution nobody has thought of.

Problem solving is why we exist; it is in our DNA and it continues to inspire every product we create.

## WHAT MAKES US WHO WE ARE

At A-SAFE we are defined by who we are as much as by what we do. Our values are the foundation for our passion, our products and the strong relationships we forge with our customers.

## We are in it together

#### Shoulder to shoulder

More than a collection of employees and customers, we are a collective who act and behave like a family. With mutual commitment, we build powerful, trusted relationships, both with each other and with customers all over the world. While our brand is global, our relationships are local. We get huge satisfaction from building direct relationships with customers - drawing inspiration from their problems to help us forge new ideas.





We stand shoulder to shoulder with partners all over the world, including: 3M | Amazon | Jaguar Land Rover | Heineken | DHL | Coca Cola | Heathrow Airport IKEA | Mars | Kimberley Clark | McCain | Nestlé | P&G | BMW | Volvo Cars

## We do the right thing

#### From start to finish

There's a right way and wrong way to do things - it's in our DNA to do the right thing, without compromise. Whether we're creating, thinking, making or building - solutions, things or relationships - we take personal ownership of the whole process, finding better ways to do things than any third party could. From safety to risk reduction, protection to cost savings, whatever the problem, we never sit back while someone else does the work, we find the very best way of solving it.

We perform an average of 5 impact tests a day and over 1,000 tests annually. That equates to more than **10,000** tests since creating our in-house test facility.



Tested to a globa benchmark in verified by world-class quardrail safety test experts

bsi.

Guardrails







## We are pioneers

Flexi Guardrail

invented

#### Forge not follow

From our very first invention to every process and customer interaction, we are encouraged to be brave, be dynamic and explore the possible and seemingly impossible. Big or small, it all makes a difference. The key is to always try new things, to learn, adapt and move forward. With a shared sense of enterprise and adventure, we never, ever give up and ask ourselves every day, what if?

#### 1984 A-FAX Films is established,

specializing in polythene extrusion





Major installation at Gatwick Airport with \$130.000+ saving per year in maintenance costs



100m Steel 100m A-SAFE Guardrail - Total Cost Guardrail - Total Cost over 5 Years over 5 Years \$61,978 \$9,684

A-SAFE continues to revolutionize workplace safety, saving more lives than any other safety quardrail



Our global presence reaches 15 countries,

with 16 subsidiaries worldwide

Customer problems increasingly require digital solutions, prompting us to launch our technology division

**iFlex** 

The drive for continuous

improvement leads to the launch of

our 3rd-generation guardrail range.




2

## **Scientifically Engineered Safety**

Whether in the resilience, flexibility and in-built memory of our exclusive Memaplex<sup>TM</sup> material or the unrivalled energy absorption of our patented 3-phase coupling system, a wealth of scientific and technical ingenuity goes into every A-SAFE product to ensure that it performs perfectly every time you need it to.

- More advanced engineering
- More safety features
- Performance you can trust



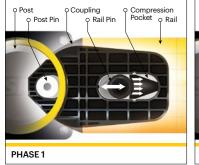
#### Outer UV stabilized color lave Central impact absorption zone -O Inner strengthening core MEMAPLEX Advanced Engineering


Molecular reorientation during manufacture creates a unique built-in memory

**Revolutionary 3-Lavered Material** 

#### Patented Energy Absorption System

3-phase system that activates sequentially for unparalleled energy absorption



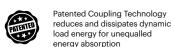




#### **Unrivalled Performance**



Purpose-engineered built-in memory for full recovery and repeat use

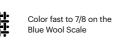


80% of impact force is absorbed



Reduced maintenance, repai and replacement

self-colored UV protected and tested to ISO 4892-3



ISO

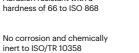
868

ISO/TR

10358



No repainting as system is



Material complies with EU & FDA

food contact regulations

to be replaced independently without removing adjacent guardrails

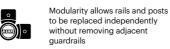
Performance rated and compliant PAS13 to PAS 13:2017

TÜV



Hygiene seals eliminate ingress points

Electrophoretic coated bases tested to withstand 2000 hours exposure to accelerated salt spray with no rust







**Micro Guardrails** 

#### **Single Traffic Guardrails**



- Separate heavy duty vehicles
- · Protect buildings, machinery and equipment
- · Define and defend vehicle routes
- Control the movement of traffic

#### **Double Traffic Guardrails**




- Manage high traffic environments



5,400 Joules\*

4 Ton vehicle at 5mph













eFlex Single Traffic Guardrail **FIEX** Single Traffic Guardrail 20,400 Joules\* 30,200 Joules\* 6.2 Ton vehicle at 6mph 9.2 Ton vehicle at 6mpl





eFlex Double Traffic Guardrail

27,000 Joules\*

8.3 Ton vehicle at 6mph





**iFlex:** Double Traffic Guardrail 41.000 Joules\* 12.5 Ton vehicle at 6mph





\*Ultimate energy load at 45° on a 78% rail \*\*Ultimate energy load at 45° on a 59 rail. \*\*\*Ultimate energy load at 90°. All measurements in inches. Joules ratings are provided for your reference only. Our expert technical teams will always recommend the correct specification for your needs. Impact resistance is subject to environmental factors. See individual data sheets for more information. Data is accurate at time of writing









- Separate pedestrians
- Guide personnel and visitors • Clearly mark crossing places
- Designate safe access and exit points





- Separate pedestrians and vehicles
- · Protect pedestrian and vehicle routes
- Create pedestrian safe zones
- · Control the movement of traffic





- Shield from vehicle forks • Prevent items protruding under guardrais
- Create pallet stops for stored goods
- Integrate with guardrail systems



iFlex Slide Gate

20,400 Joules\*

6.2 Ton vehicle at 6mph





iFlex Swing Gate - Short & Long

iFle: Single Traffic Guardrail+ eFlex: Single Traffic Guardrail+ 30,200 Joules\* 



iFlex Double Traffic Guardrail+ 41,000 Joules\* 12.5 Ton vehicle at 6mph



41,000 Joules\* 12.5 Ton vehicle at 6mph

15,800 Joules\*\*\*



3,000 Joules\*\*\*







The iFlex in-line coupling introduces a new level of modularity to the A-SAFE range of high-performance guardrail products. This robust solution makes it possible to construct topple guardrails ranging in height from 86% to 204% by simply adding the required number of additional rail modules to a universal base unit.

1. Base sections

Select the base section best suited for your facility and traffic



**iFlex** Topple Guardrail 882 lbs Horizontal Load Equivalent 1.1Ton Pallet

iFle: Heavy Duty Topple Guardrail 41,000 Joules\* 12.5 Ton vehicle at 6mph 


2. Top sections Add additional rails to achieve the desired height





Base + 2 Rails

Base + 4 Rails



Base + 6 Rails

#### **Column and Corner Guard**





- Protect columns from impact damage
- Provide strong visual guidance to drivers
- Shield infrastructure from collisions • Modular and adaptable for any height and size





- Protects infrastructure from collision damage
- Provides a visual warning
- Provides traffic guidance
- Safeguards equipment and machinery



Flex: Shield Column Guard 1,600 Joules<sup>\*\*\*</sup> 2 Ton vehicle at 3mph 



Padded Column Guard



Flex:iShield" Corner Guard

200 Joules \*\*\* 0.5 Ton vehicle at 2mph



iFle::Rail " Column Guard 11,600 Joules\*\* 5.1 Ton vehicle at 5mph 

iFle: Rail " Column Guard+ 27,500 Joules\*\* 







- Doorway edge protection
- Visual warning for drivers
- Shields infrastructure from collisions






- Strip light visual alarm • Versatile overhead application
- Safeguard doorframes, loading docks, infrastructure and overhead walkways



iFlex Height Restrictor

Alarm Bar





13.3 Ton vehicle at 5mph

iFlex Heavy Duty Bollard

Sign Cap

Sign Post

8,800 Joules\*\*\*

6.1 Ton vehicle at 4mph

**Dock Gates** 



- Protects dock loading bays
- Prevents accidents
- Can be locked in open position
- Provides visual guidance





Dock Buffer

Trailer Plate

eFlex Dock Gate 6.000 Joules\*\*\*

4.1 Ton vehicle at 4mph



iFlex Dock Gate

Truck Sto





# **Retractable Guardrails**

- Lockable self-retracting 9m tape reel
- Strong high-visibility tape
- Easy to fit post and vertical receiver units
- A4 sign board unit attachment

#### RackEye



RackEye helps you look after your warehouse day and night. It detects impacts to your racking and alerts you automatically if attention is required. With 24/7 real-time data, you can see everything as it happens, or you can view a full history of impacts for the day, week or year. Powerful insights allow you to track incident trends and take preventative action.



Retractable Guardrail Tape Racking Kit

- A4 Sign Board Unit
- $(\checkmark)$ Optimize safety and never miss a thing  $(\checkmark)$  Save time and money on maintenance  $\sim$ ) Reduce damage with powerful insights  $\checkmark$ ) Empower and engage your people



#### **Cold Storage**

Protect loading bays

• Preserve service yard infrastructure

• Defend against wear and tear

• Provide visual alerts and vehicle guidance



- Maximum performance at temperatures as low as -22°F
- Full suite of products available
- Food safe, wipe clean and self-colored
- PAS 13 compliant







**iFlex** ForkGvard Cold Storage Single Traffic Guardrail Cold Storage Kerb Barrier 30,200 Joules\* 3,000 Joules 9.2 Ton vehicle at 6mph 2.1 Ton vehicle at 4mph



**iFle**×

Cold Storage Bollard

6,900 Joules\*\*\*

4.7 Ton vehicle at 4mph



Cold Storage RackEnd Guardrail 8,000 Joules\*







10 \*Ultimate energy load at 45° on a 78% rail \*\*Ultimate energy load at 45° on a 59 rail. \*\*\*Ultimate energy load at 90°. All measurements in inches.

# A local company, globally.

We work hard to maintain the spirit of a local business while achieving the far-reaching impact of a global enterprise.

Our policy of being "Global and Local" enables us to respond to your needs wherever you are in the world. In every office worldwide, we employ local experts throughout the business. Specialists in their field, equipped with an in-depth knowledge of domestic markets, legislation, safety practices and social customs.

We strive to give all workplaces access to world-class products, through local offices and consultants.

#### **Global Offices**

A-SAFE Headquarters	Global	A-SAFE B.V.	Netherlands
A-SAFE Australasia PTY Ltd	Australia & New Zealand	A-SAFE Sp. z o.o.	Poland
A-SAFE bvba	Belgium & Luxembourg	A-SAFE Soluciones S.L.	Spain
A-SAFE Scandinavia ApS	Denmark	A-SAFE AB	Sweden
A-SAFE SAS	France	A-SAFE DWC-LLC	UAE
A-SAFE GmbH	Germany & Austria	A-SAFE UK Ltd	UK
A-SAFE Italia s.r.l.	Italy	A-SAFE Inc	USA
A-SAFE K.K.	Japan	A-SAFE International Ltd	Rest of the World
A-SAFE S.A. de C.V.	Mexico		

For contact information for your specific region, please visit www.asafe.com



A-SAFE Inc 400 North Zarfoss Drive, York, PA 17404, USA. Tel: (443) 776 3472 email: sales@asafe.us

